


## OEM MICROWAVE GENERATOR



## **LEANGEN-915M-750-M** Solid-State Microwave Generator

**LEANGEN-915M-750-M** is a state-of-the-art 915MHz solid-state generator for ISM microwave applications, born after a continuous technological matching between LEANFA's R&D department and highly demanding product managers from worldwide industrial operators.

**LEANGEN-915M-750-M** is a compact, light-weight and super-reliable OEM microwave generator module for ISM applications at 915MHz, fully based on steady solid-state technology with high power efficiency. The module is powered by a 50Vdc power supply and it features a 0-750W CW output with exceptional spectral purity at all power levels and absolute reliability thanks to built-in circulator with integrated dummy load. Its output power can be precisely regulated from zero to 750W and its output frequency can be selected in the range 902-928MHz. The product is equipped with an analogue control interface and a digital serial interface, allowing smart industrial applications in solid-state dynamic modular systems counting multiple modules controlled by a central digital brain.

The module has been conceived to drive different types of industrial applicators or to act as modular element in higher power industrial systems, with plenty of applications as solid-state cooking, microwave drying or defrosting, plasma generation and semiconductor manufacturing.

**LEANGEN-915M-750-M** is fully tested with pulsed power applications and is designed to perfectly operate with liquid cooling. In order to guarantee straightforward and successful integration within industrial plants, it is equipped with accurate real-time measurement of forward and reflected power and with a user-friendly control interface for comprehensive setting and control.

## **QUICK OVERVIEW**

Compact, light-weight and topreliable

*CW 0-750W with top spectrum purity in full power range* 

902-928MHz frequency range

Can drive industrial applicators or act as module in higher power systems

Real-time measurement of reflected power

Analogue and digital control interface

Designed for CW and pulsed power applications

**High-efficiency** 

Liquid cooling

Built-in circulator with integrated dummy load

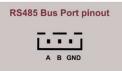


## **Technical Specifications**

Output Power
Power Modes
Output Connector
Technology
Output RF Isolation
Operating Frequency
Power Supply
Power Efficiency
Forward and Reflected Power Meas.
Output Protection
Control&Monitoring
Spurious Emissions
Harmonics Emissions
GUI for PC Control
Cooling
Size
Weight

-750W CW 902-928MHz <sup>(1)</sup>
ested with CW and Pulsed modes, compliant with industrial application
/16 DIN 50Ω
ully Solid-State: LDMOS driver and power stage
uilt-in circulator with integrated dummy load
02-928MHz step 100kHz
0Vdc (DELTRON cod. DTS3W3PYC4/2 connector)
50%
Real-time
lardware Protection against 100% load mismatch <sup>(2)</sup>
nalogue interface and RS485 Serial interface
50dB
40dB
vailable on request
iquid cooling (LEGRIS cod.3175 08 13 fittings) – 18-28°C – ≥ 8 liters/mi
16x92x42mm
kg
) The efficiency shall be maximized by properly modulating the external power supply output voltage

(1) The efficiency shall be maximized by properly modulating the external power supply output voltage(2) The integrator shall avoid excessive load mismatch by proper reflected power monitoring



Connector mounted on the generator: HIROSE DF11-14DP-2DSA(24) Mating connector for cable: DF11-14DS-2C

1	Forward Power (out)	2	GND
3	Reflected Power (out)	4	Temperature (out)
5	External ON/OFF (in)	6	+5V
7	DC Voltage (out)	8	DC Current (out)
9	Reserved	10	External Power Set (in)
11	Reserved	12	Interlock
13	Mode Switch (in)	14	An/Dig Select

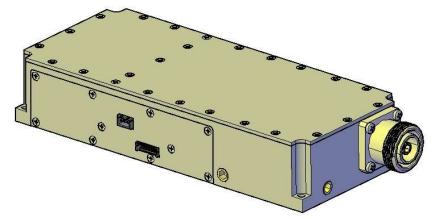
Analogue Control Port pinout

5 3 1





Via C. A. Dalla Chiesa, 6 70037 Ruvo di Puglia - Bari – ITALY www.leanfa.com leanfa@leanfa.com Connector mounted on the generator: JST B3B-XH-A(LF)(SN) Mating connector for cable: JST XHP-3



LEANFA® and KOPERNICOOK® are international registered trademarks, property of LEANFA Srl Due to our continuous improvement effort, specifications are subject to change without prior notice Rev. 1.4 – 31 October 2024